
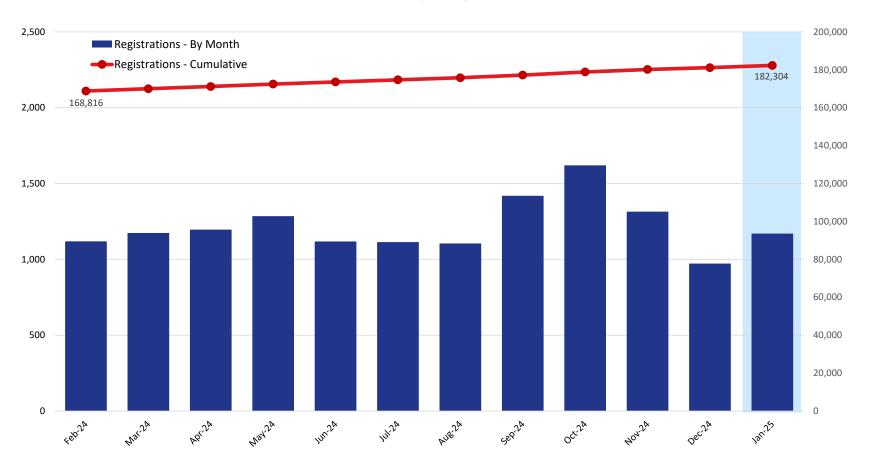


Claim Review Timeline*



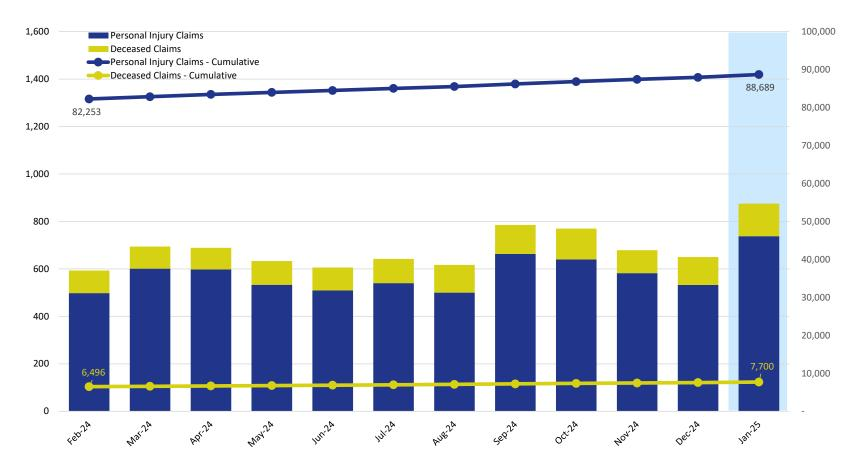
* This timeline applies only to claims that are submitted in good order, meaning they have the required documents the VCF needs in order to determine the claimant's eligibility and calculate the award. Claims that are made inactive or placed on hold because they were not submitted with the required documents take significantly longer to review and are not reflected in this timeline.





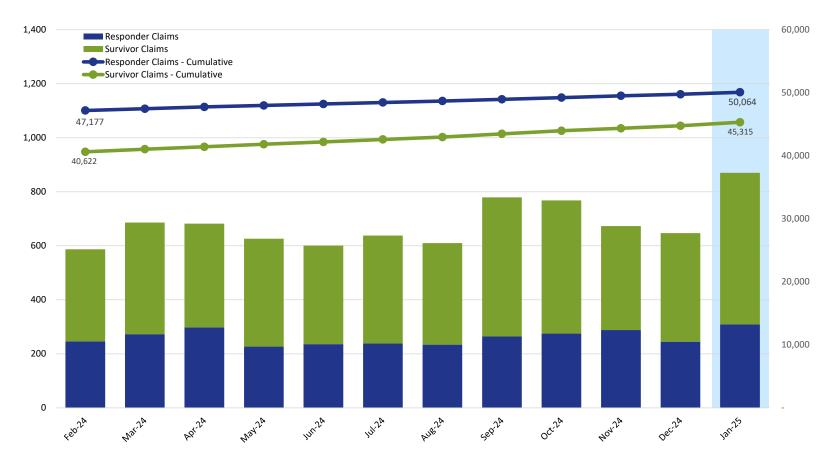
	2024													
	Feb	Mar	Apr	May	Jun	Jul	Aug	Sep	Oct	Nov	Dec	Jan		
Registrations - By Month	1,119	1,174	1,196	1,285	1,118	1,114	1,105	1,419	1,620	1,315	972	1,170		
Registrations - Cumulative	168,816	169,990	171,186	172,471	173,589	174,703	175,808	177,227	178,847	180,162	181,134	182,304		

Claims Submitted by Month: Personal Injury & Deceased

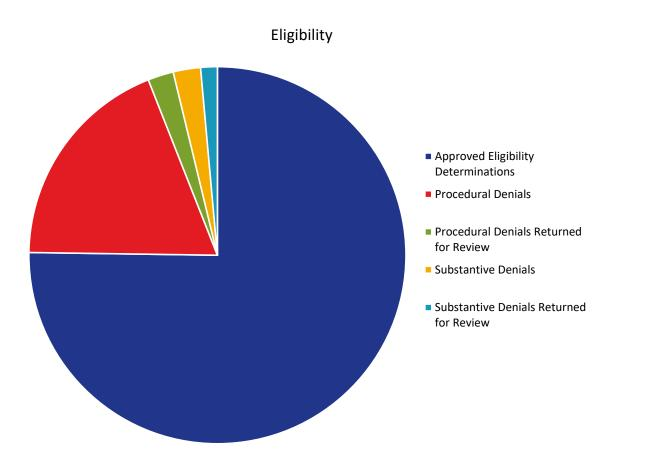


		2024													
	Feb	Mar	Apr	May	Jun	Jul	Aug	Sep	Oct	Nov	Dec	Jan			
Personal Injury Claims	498	601	598	533	509	540	500	663	640	582	532	738			
Deceased Claims	95	93	91	100	97	102	117	122	130	97	118	137			
Unknown Claims	-	-	-	-	-	-	-	-	-	-	-	-			
Claims - Cumulative	88,749	89,443	90,132	90,765	91,371	92,013	92,630	93,415	94,185	94,864	95,514	96,389			

Claims Submitted by Month: Responder & Survivor

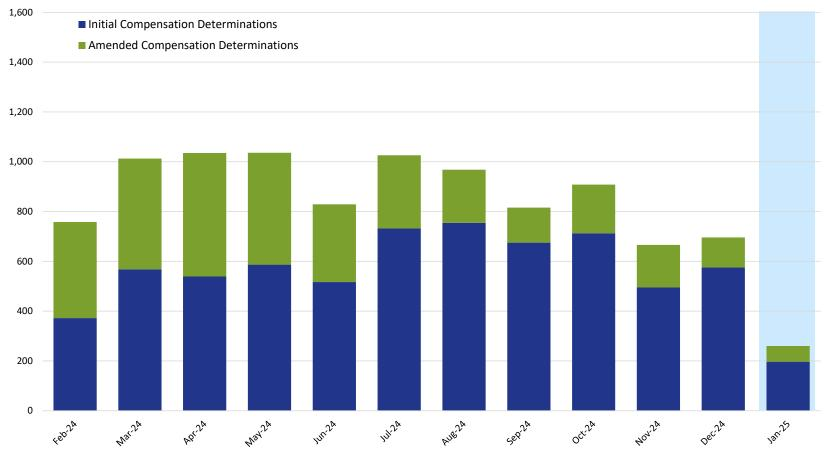


		2024													
	Feb	Mar	Apr	May	Jun	Jul	Aug	Sep	Oct	Nov	Dec	Jan			
Responder Claims	246	273	298	227	236	238	234	264	275	288	245	309			
Survivor Claims	341	413	384	399	365	400	376	515	493	385	402	561			
No Response Claims	6	8	7	7	5	4	7	6	2	6	3	5			
Claims - Cumulative	88,749	89,443	90,132	90,765	91,371	92,013	92,630	93,415	94,185	94,864	95,514	96,389			



	2024												
_	Feb	Mar	Apr	May	Jun	Jul	Aug	Sep	Oct	Nov	Dec	Jan	
Approved Eligibility Determinations	59,857	60,401	60,908	61,526	62,014	62,596	63,281	63,887	64,582	65,081	65,658	66,050	
Procedural Denials	15,110	15,164	15,439	15,575	15,684	15,772	15,860	15,949	16,092	16,253	16,383	16,501	
Procedural Denials Returned for Review	852	872	1,080	1,256	1,456	1,574	1,643	1,682	1,761	1,828	1,886	1,934	
Substantive Denials	1,637	1,660	1,686	1,729	1,762	1,788	1,811	1,824	1,876	1,916	1,970	2,058	
Substantive Denials Returned for Review	653	718	773	834	901	975	1,036	1,046	1,143	1,184	1,230	1,254	

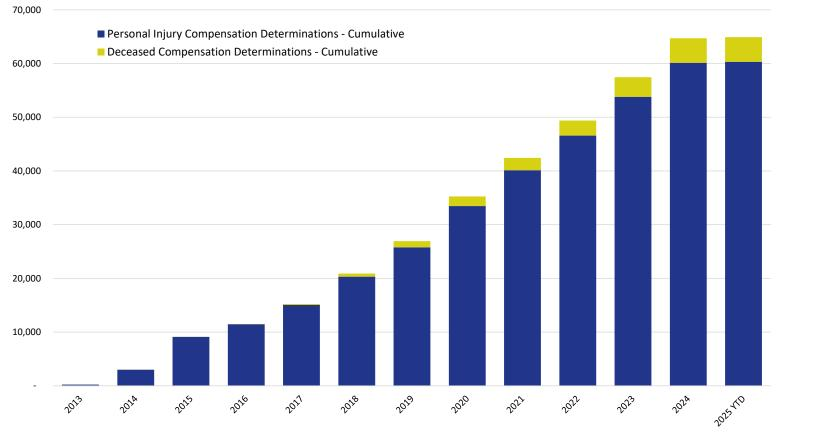
Compensation Determinations by Month: Initial & Amended



	2024												
	Feb	Mar	Apr	May	Jun	Jul	Aug	Sep	Oct	Nov	Dec	Jan	
Initial Compensation Determinations	372	568	539	587	517	732	755	675	713	495	575	197	
Amended Compensation Determinations	386	445	496	449	312	294	213	141	195	171	121	63	

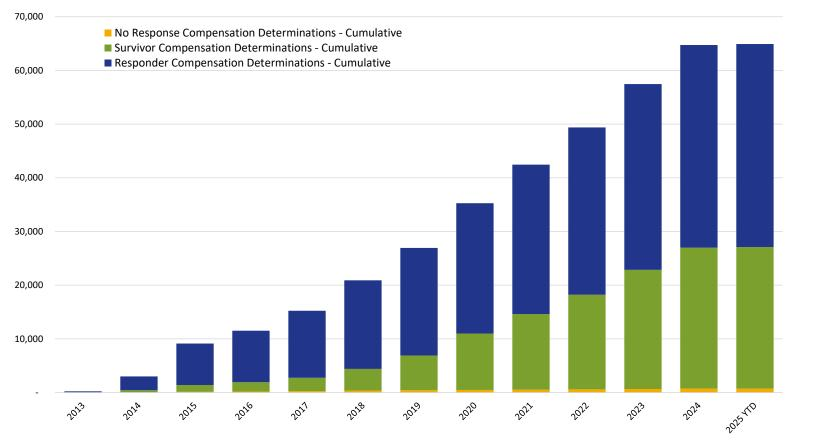
NOTE: This chart includes only those compensation determinations for which the claimant has been notified by the VCF in writing of the amount of their award. Once a claimant is notified, the determination is counted on this chart, but it is reflected in the month in which the award was finalized and deemed ready for final quality checks, not in the month in which the claimant was notified. The VCF process includes a series of quality checks that are completed before a claimant is notified. These quality checks may take several weeks or longer. This means that there are claims for which substantive review has been completed but they are not counted on this chart because the claimant has not yet been notified of the award. This also means that the monthly numbers shown here for prior months will change from one report to the next as claims completed in earlier months finish the quality check process and claimants are notified.

Cumulative Claims with Compensation Determinations Personal Injury & Deceased



	2013	2014	2015	2016	2017	2018	2019	2020	2021	2022	2023	2024	2025 YTD
Personal Injury Compensation Determinations - Cumulative	225	3,000	9,110	11,470	15,057	20,332	25,796	33,477	40,151	46,582	53,818	60,160	60,343
Deceased Compensation Determinations - Cumulative	-	7	20	55	181	579	1,136	1,786	2,289	2,799	3,644	4,565	4,579

Cumulative Claims with Compensation Determinations Responder & Survivor



	2013	2014	2015	2016	2017	2018	2019	2020	2021	2022	2023	2024	2025 YTD
Responder Compensation Determinations - Cumulative	218	2,580	7,739	9,595	12,491	16,512	20,032	24,269	27,826	31,170	34,615	37,731	37,817
Survivor Compensation Determinations - Cumulative	6	402	1,261	1,737	2,462	4,029	6,458	10,521	14,088	17,618	22,175	26,256	26,366
No Response Compensation Determinations - Cumulative	1	25	130	193	285	370	442	473	526	593	672	738	739