
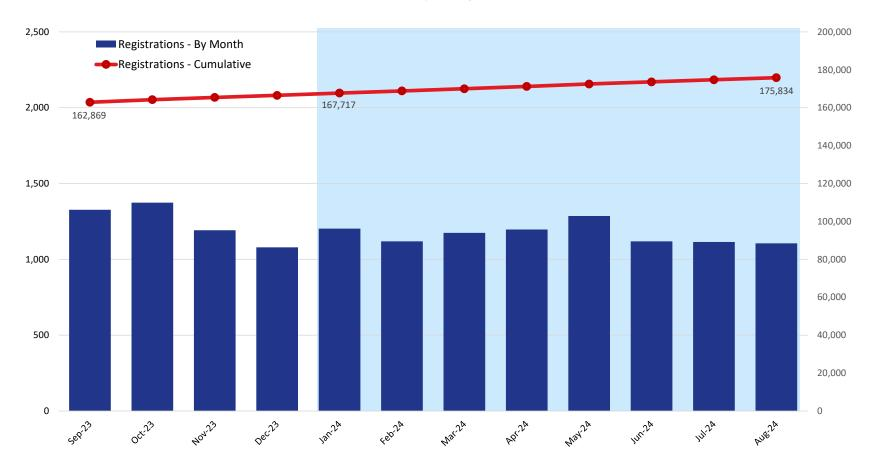


Claim Review Timeline*



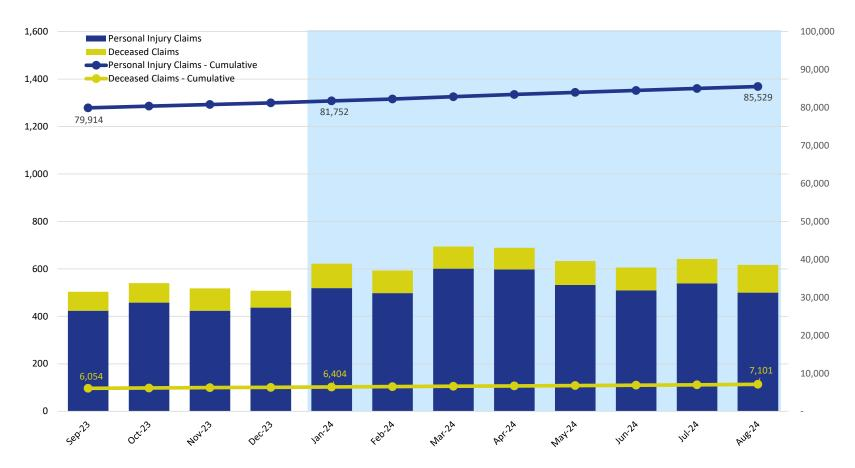
^{*} This timeline applies only to claims that are submitted in good order, meaning they have the required documents the VCF needs in order to determine the claimant's eligibility and calculate the award. Claims that are made inactive or placed on hold because they were not submitted with the required documents take significantly longer to review and are not reflected in this timeline.

Unique Registrations



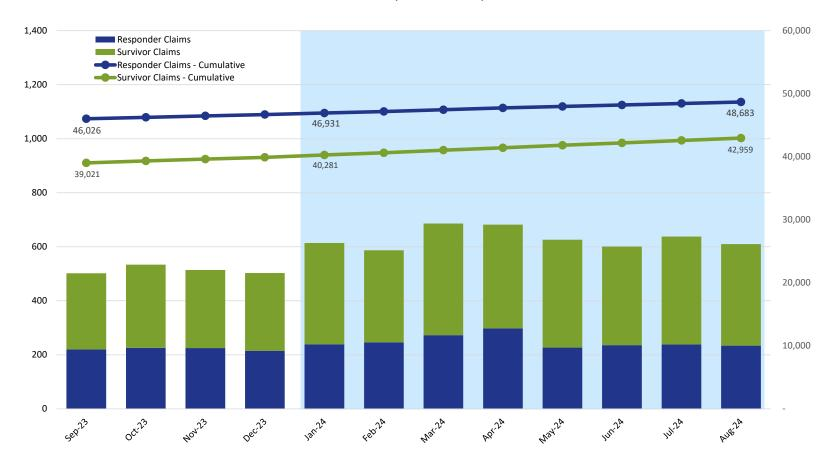
		202	23		2024									
	Sep	Oct	Nov	Dec	Jan	Feb	Mar	Apr	May	Jun	Jul	Aug		
Registrations - By Month	1,327	1,374	1,192	1,079	1,203	1,119	1,175	1,197	1,286	1,119	1,115	1,106		
Registrations - Cumulative	162,869	164,243	165,435	166,514	167,717	168,836	170,011	171,208	172,494	173,613	174,728	175,834		

Claims Submitted by Month: Personal Injury & Deceased



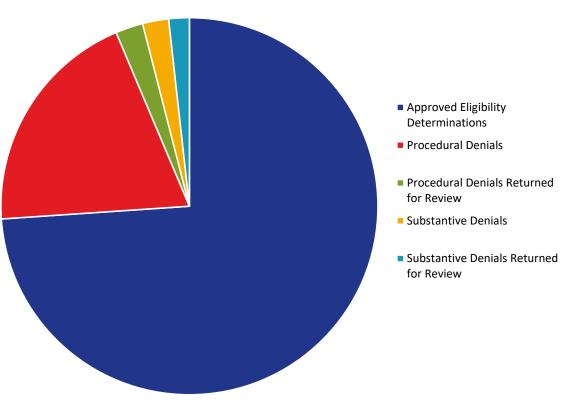
		2024										
	Sep	Oct	Nov	Dec	Jan	Feb	Mar	Apr	May	Jun	Jul	Aug
Personal Injury Claims	424	458	424	437	519	498	601	598	532	509	539	500
Deceased Claims	80	82	94	71	103	95	93	91	101	97	103	117
Unknown Claims	-	-	-	-	-	-	-	-	-	-	-	-
Claims - Cumulative	85,968	86,508	87,026	87,534	88,156	88,749	89,443	90,132	90,765	91,371	92,013	92,630

Claims Submitted by Month: Responder & Survivor



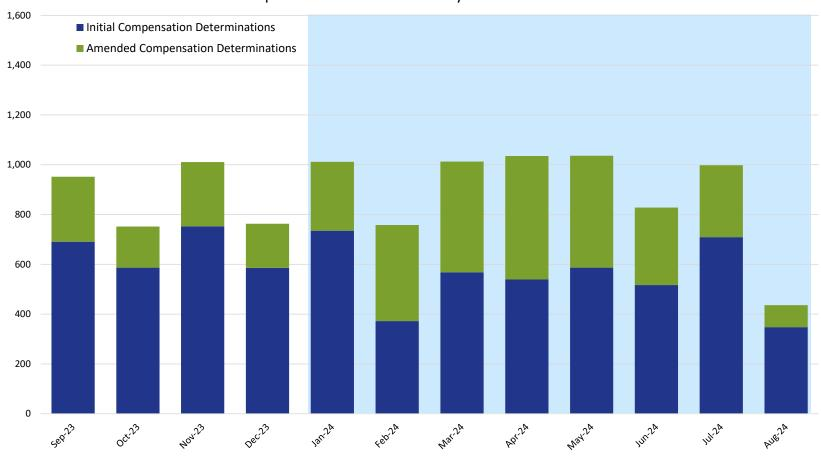
		2023					2024									
	Sep	Oct	Nov	Dec	Jan	Feb	Mar	Apr	May	Jun	Jul	Aug				
Responder Claims	220	226	225	215	239	246	273	298	227	236	238	234				
Survivor Claims	282	308	289	288	375	341	413	384	399	365	400	376				
No Response Claims	2	6	4	5	8	6	8	7	7	5	4	7				
Claims - Cumulative	85,968	86,508	87,026	87,534	88,156	88,749	89,443	90,132	90,765	91,371	92,013	92,630				





_	2023					2024									
	Sep	Oct	Nov	Dec	Jan	Feb	Mar	Apr	May	Jun	Jul	Aug			
Approved Eligibility Determinations	56,835	57,431	58,216	58,749	59,462	59,858	60,402	60,909	61,527	62,015	62,598	63,284			
Procedural Denials	14,461	15,013	15,417	15,576	15,734	15,860	15,921	16,248	16,426	16,616	16,749	16,884			
Procedural Denials Returned for Review	676	1,020	1,285	1,347	1,394	1,449	1,464	1,628	1,765	1,897	1,981	2,020			
Substantive Denials	1,532	1,572	1,597	1,617	1,664	1,681	1,708	1,736	1,779	1,812	1,839	1,910			
Substantive Denials Returned for Review	646	787	867	931	1,066	1,148	1,211	1,272	1,335	1,409	1,490	1,512			

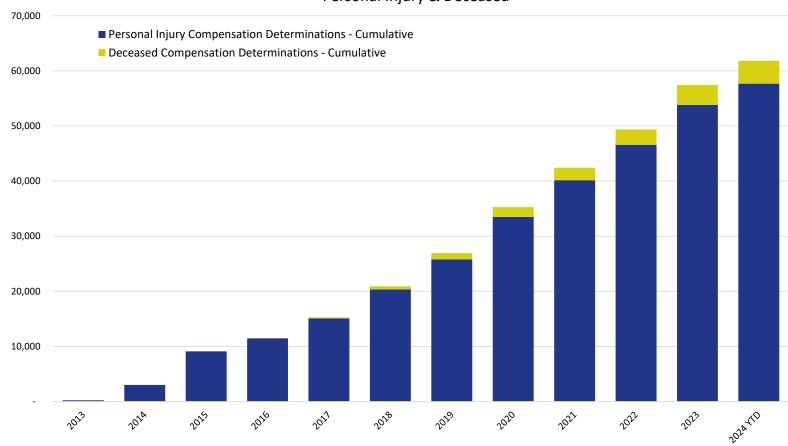
Compensation Determinations by Month: Initial & Amended



		2023	}		2024									
	Sep	Oct	Nov	Dec	Jan	Feb	Mar	Apr	May	Jun	Jul	Aug		
Initial Compensation Determinations	691	587	753	586	735	372	568	539	587	517	709	348		
Amended Compensation Determinations	261	165	258	177	277	386	445	496	449	311	289	88		

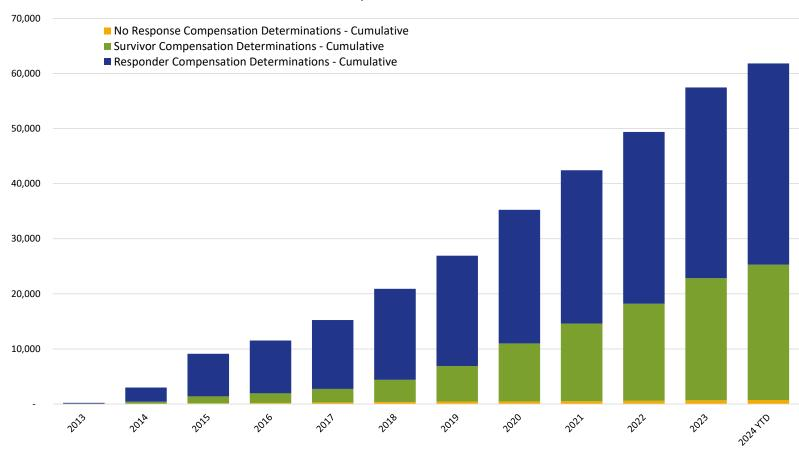
NOTE: This chart includes only those compensation determinations for which the claimant has been notified by the VCF in writing of the amount of their award. Once a claimant is notified, the determination is counted on this chart, but it is reflected in the month in which the award was finalized and deemed ready for final quality checks, not in the month in which the claimant was notified. The VCF process includes a series of quality checks that are completed before a claimant is notified. These quality checks may take several weeks or longer. This means that there are claims for which substantive review has been completed but they are not counted on this chart because the claimant has not yet been notified of the award. This also means that the monthly numbers shown here for prior months will change from one report to the next as claims completed in earlier months finish the quality check process and claimants are notified.

Cumulative Claims with Compensation Determinations Personal Injury & Deceased



	2013	2014	2015	2016	2017	2018	2019	2020	2021	2022	2023	2024 YTD
Personal Injury Compensation Determinations - Cumulative	225	3,000	9,110	11,470	15,057	20,332	25,796	33,477	40,151	46,582	53,818	57,675
Deceased Compensation Determinations - Cumulative	-	7	20	55	181	579	1,136	1,786	2,289	2,799	3,644	4,162

Cumulative Claims with Compensation Determinations Responder & Survivor



	2013	2014	2015	2016	2017	2018	2019	2020	2021	2022	2023	2024 YTD
Responder Compensation Determinations - Cumulative	218	2,580	7,739	9,595	12,491	16,512	20,032	24,269	27,826	31,170	34,615	36,536
Survivor Compensation Determinations - Cumulative	6	402	1,261	1,737	2,462	4,029	6,458	10,521	14,088	17,618	22,175	24,584
No Response Compensation Determinations - Cumulative	1	25	130	193	285	370	442	473	526	593	672	717